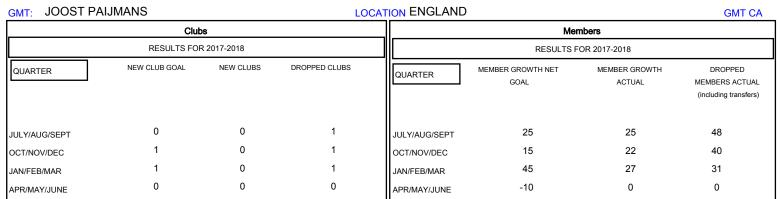
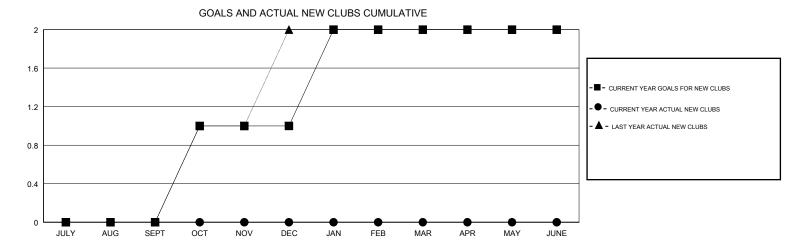


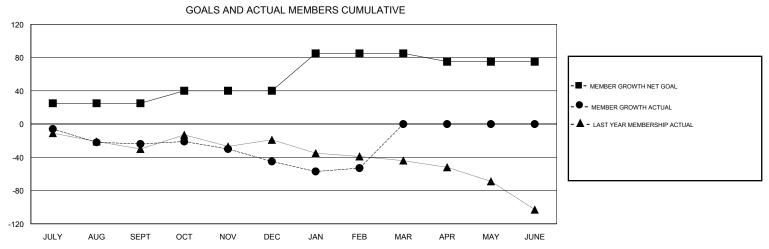
MONTHLY MEMBERSHIP PROGRESS REPORT

District 105 A

Results as of: 02/28/2018







DROPPED CLUBS: 3 DROPPED MEMBERS		35 CLUBS OF 71 ADDED 1 OR MORE NEW MEMBERS	GENDER DISTRIBUTION MALE 1,019 (74.33%) FEMALE 352 (25.67%) Women Percentage Fiscal Year Goal: 25%	
DECEASED	11	CLICK HERE FOR CUMULATIVE MEMBERSHIP DATA	TOTAL FAMILY UNIT MEMBERS	101
CLUB CANCELLED	7			5 4
OTHER	101		FAMILY MEMBERS PAYING HALF DUES	51
TOTAL	119			